Town of Lowell

Public Hearing on Wastewater Rates

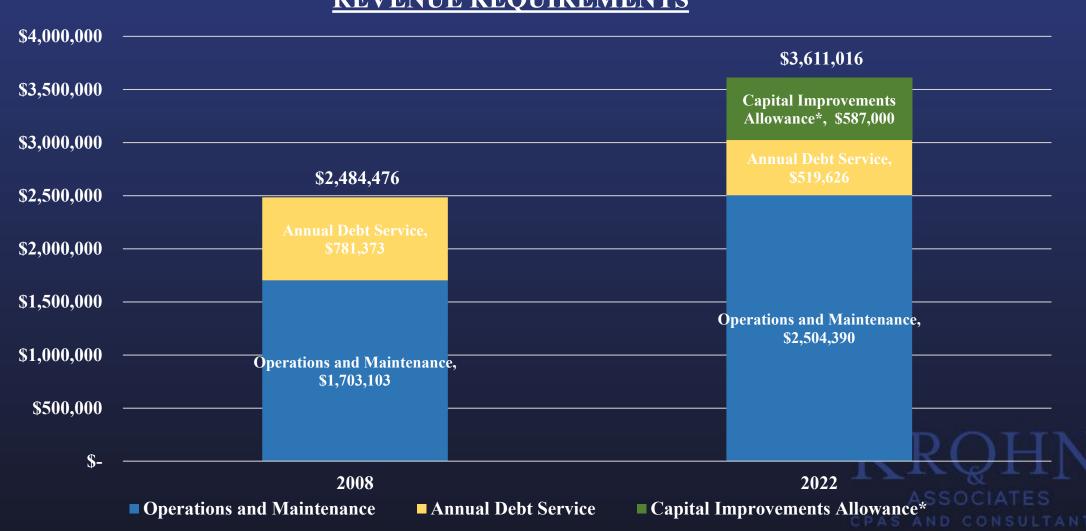
Presented by:
O.W. Krohn & Associates LLP
Corby Thompson, CPA
cthompson@owkcpa.com

231 E. Main Street Westfield, IN 46074 **P** 317 . 867 . 5888

F 317 . 867 . 5898

www.owkcpa.com

COMPARISON OF PRIOR PRIOR AND CURRENT REVENUE REQUIREMENTS



• OPERATIONS AND MAINTENANCE:

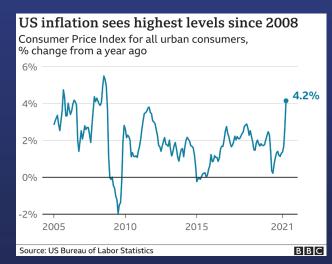
- 47% increase since over 2008 requirements
 - annual inflation rate of 3% computes to 51% inflation during this time period
- Increase in required services to maintain growing sewer system and customer base larger general system

ANNUAL DEBT SERVICE:

• Decrease due to bond payoffs and shared debt service requirements with Cedar Lake

• CAPITAL IMPROVEMENTS ALLOWANCE:

- Previous 2008 rate adjustment authorized a rate reduction
 - Impacts from rate reduction were more significant than projected; effectively eliminating any coverage and improvements allowance
- Proposed improvements allowance provides for the reserve of \$587,000 for future capital needs



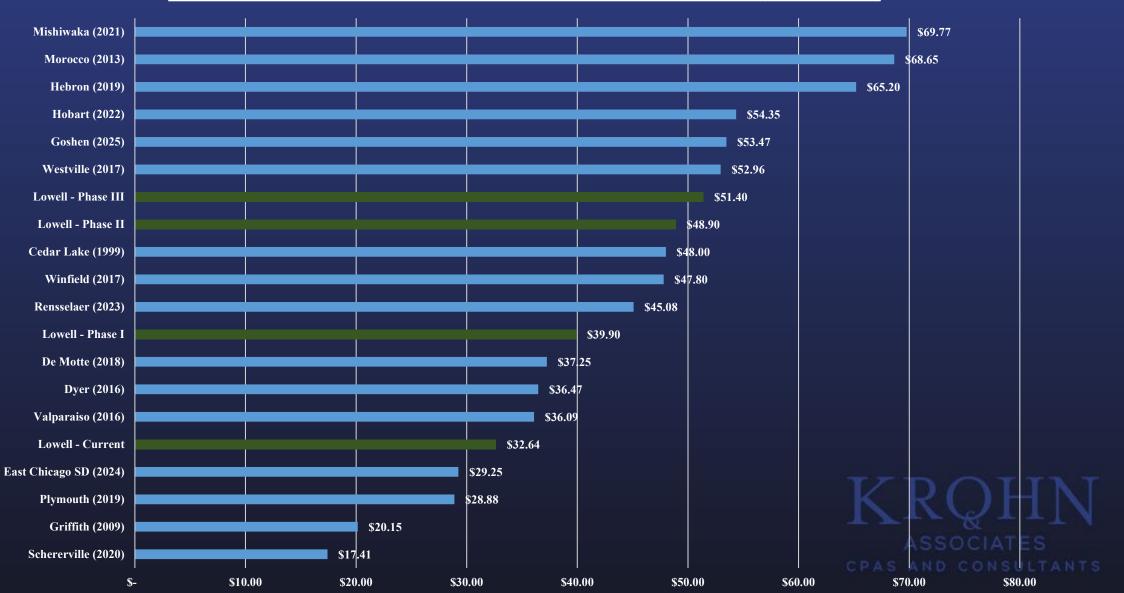


ASSOCIATES
CPAS AND CONSULTANTS

COMPARISON OF CURRENT WASTEWATER BILLS WITH PHASED-IN RATES

				Current Rates		Proposed Rates					
Monthly Flows		Customer Class	Meter Size			Phase I - On passage -		Phase II - 7/1/2023 -		Phase III - 7/1/2024* -	
500	Gallons	Residential-Single	5/8 - 3/4 Inch	\$	20.40	\$	23.80	\$	32.80	\$	35.30
1,000	Gallons	Residential-Single	5/8 - 3/4 Inch		20.40		26.10		35.10		37.60
2,500	Gallons	Residential-Single	5/8 - 3/4 Inch		20.40		33.00		42.00		44.50
4,000	Gallons	Residential-Single	5/8 - 3/4 Inch		32.64		39.90		48.90		51.40
7,500	Gallons	Residential-Single	5/8 - 3/4 Inch		58.38		60.75		66.00		67.50
10,000	Gallons	Residential-Duplex	5/8 - 3/4 Inch		75.95		77.00		78.50		79.00
15,000	Gallons	Commercial	1 Inch		111.10		141.75		149.25		151.50
20,000	Gallons	Commercial	1 Inch		140.30		166.75		172.75		174.50
50,000	Gallons	Commercial	1 Inch		300.20		310.75		312.25		312.50
75,000	Gallons	Commercial	2 Inch		420.70		544.00		595.00		609.00
100,000	Gallons	Industrial	2 Inch		509.45		644.00		705.00		724.00
150,000	Gallons	Industrial	2 Inch		686.95		844.00		925.00		954.00
250,000	Gallons	Industrial	3 Inch		1,041.95		1,416.00		1,609.00	SOC	1,678.00





SYSTEM DEVELOPMENT CHARGES

- Designed to provide cash funding for future capital needs (capacity and extension) and/or to provide an equity payment into the existing system
- Three ways to calculate:
 - Incremental cost method (growth/capacity requirements)
 - Equity method (existing system requirements)
 - Combination (growth/capacity and existing system requirements)
- Not eligible for debt service coverage calculations, should be determined completely independent of wastewater rates and charges
- However, net impact effectively drives down rates required by providing cash funding that would otherwise have to be assessed through rates and charges